

### STABILUS

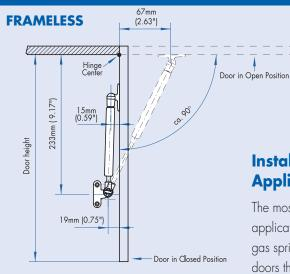
# LIFT-O-MAT

Gas Springs For Convenient Cabinet Access

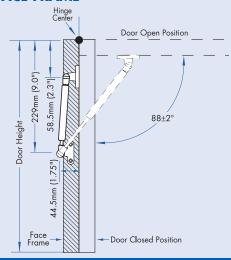
## State-of-the-Art Functionality

Stabilus gas springs provide functionality with ultimate design and value. Our Lift-O-Mat® product provides the following benefits:

- Effortless opening of doors and lids
- Softer and quieter closing
- Smooth motion and stopping
- Secure holding in open and closed positions
- Easy to mount/install
- Compact and attractive design
- Maintenance free



#### **FACE FRAME**



### Installation Applications

The most frequent applications for furniture gas springs are cabinet doors that open upward. The best mounting orientation for each construction is shown. All measurements should be made from the hinge center.

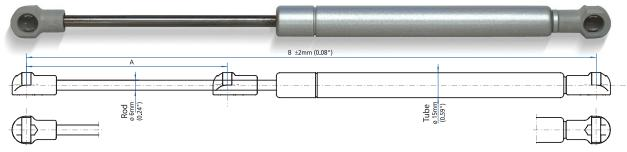
#### **Gas Spring Selection Guide**

Door weight

		2 – 3 kg (5 – 7 lb)		3.5 - 4.5 kg (8 - 10 lb)		5 – 6 kg (11 – 13 lb)		6.5 - 9 kg (14 - 20 lb)	
		Quantity	Force	Quantity	Force	Quantity	Force	Quantity	Force
Door height	254 - 305 mm (10 - 12 in)	2	100 N (22.5 lb)	2	100 N (22.5 lb)	2	100 N (22.5 lb)	2	150 N (33.7 lb)
	330 - 380 mm (13 - 15 in)	2	100 N (22.5 lb)	2	100 N (22.5 lb)	2	150 N (33.7 lb)	2	200 N (45.0 lb)
	406 - 457 mm (16 - 18 in)	2	100 N (22.5 lb)	2	100 N (22.5 lb)	2	150 N (33.7 lb)	2	200 N (45.0 lb)
	483 - 533 mm (19 - 21 in)	2	100 N (22.5 lb)	2	150 N (33.7 lb)	2	200 N (45.0 lb)	2	250 N (56.2 lb)
	559 - 610 mm ( <b>22 - 24 i</b> n)	2	100 N (22.5 lb)	2	150 N (33.7 lb)	2	200 N (45.0 lb)	Application Assi	

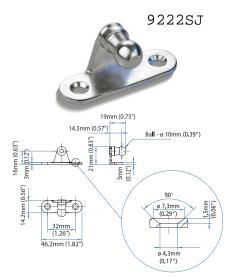
**Selection Guide Notes:** The values indicated are guidelines only. We recommend a functional check in the application itself; to take into consideration factors including exact center of gravity position, system friction, handles, etc. The use of different panel materials or different hinges may yield different results.

The forces given are guideline values and refer to the installation as shown on the front page. The assumed opening angle is approximately 90°. Opening angle variations are achieved by adjusting the rod end mounting position.



#### **Gas Springs and End Fittings for Mounting on Cabinet Doors**

Stroke (A)	Extended Length (B)	Force (F,)		Pack ngs Only	Kit Pack 1 include (2) Bracket (2) Bracket	s (2) Gas Springs, 9222SJ and	Kit Pack 1R include (2) Bracket 7	Kit Pack 1R k 1R includes (2) Gas Springs, 2) Bracket 7592TM and (2) Bracket 6284UG.	
			Black	Silver	Black	Silver	Black	Silver	
80mm (3 <sup>5</sup> / <sub>32</sub> ")	235.5mm (9 <sup>1</sup> / <sub>4</sub> ")	100 N (22.5 lb) 150 N (33.7 lb) 200 N (45.0 lb) 250 N (56.2 lb)	8879SS 8055SZ 8881SZ 8882SU	8851SQ 8852SL 8853SG 8854SB	4317UP 4318UK 8029UP 8031UW	4319UF 4321UM 8026UD 8027UZ	9945UG 9944UL 9943UQ 9946UB	8124UG 8125UB 8126UX 8127US	



Information subject to change at Stabilus' discretion.

7592TM

Ball - o 10mm (0.39\*)

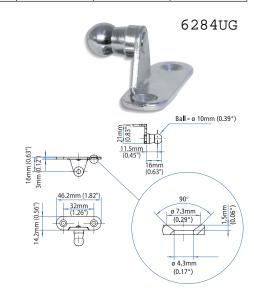
1.27(0) mus(5-1)

32mm (1.26\*)

46mm (1.81\*)

0.17\*)

Orr & Orr Inc. 7301 So. Meade Ave. Bedford Park, IL 60638



Stabilus Gas Springs Distributed By: www.orrorr.com

Phone: 708-496-9800 email: sales@orrorr.com





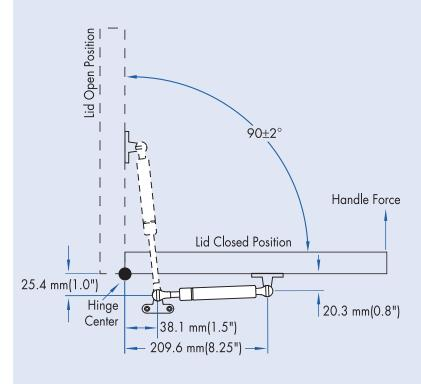
# LIFT-O-MAT

Gas Springs For Convenient Chest/Box Access

### State-of-the-Art Functionality

Stabilus gas springs provide functionality with ultimate design and value. Our Lift-O-Mat® product provides the following benefits:

- Effortless opening of doors and lids
- Softer and quieter closing
- Smooth motion and stopping
- Secure holding in open and closed positions
- Easy to mount/install
- Compact and attractive design
- Maintenance free



#### **Installation Applications**

The best mounting orientation for chest/box application is shown. All measurements should be made from the hinge center.

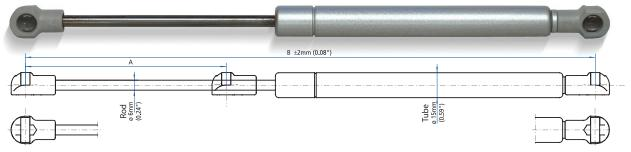
#### **Gas Spring Selection Guide**

Door weight

		2 - 3 kg (5 - 7 lb)		3.5 – 4.5 kg (8 – 10 lb)		5 – 6 kg (11 – 13 lb)		6.5 – 7.5 kg (14 – 17 lb)		8 – 9.5 kg (18 – 21 lb)	
		Quantity	Force	Quantity	Force	Quantity	Force	Quantity	Force	Quantity	Force
Door height	406 - 457 mm (16 - 18 in)	APPLICATION ASSISTANCE REQUIRED		1	100 N (22.5 lb)	1	150 N (33.7 lb)	2	100 N (22.5 lb)	2	150 N (33.7 lb)
	483 - 533 mm (19 - 21 in)	1	100 N (22.5 lb)	1	150 N (33.7 lb)	2	100 N (22.5 lb)	2	150 N (33.7 lb)	2	150 N (33.7 lb)
	559 - 610 mm (22 - 24 in)	1	100 N (22.5 lb)	1	150 N (33.7 lb)	2	100 N (22.5 lb)	2	150 N (33.7 lb)	2	200 N (45.0 lb)
	635 - 686 mm (25 - 27 in)	1	150 N (33.7 lb)	2	100 N (22.5 lb)	2	100 N (22.5 lb)	2	200 N (45.0 lb)	2	200 N (45.0 lb)
	711 - 762 mm (28 - 30 in)	1	150 N (33.7 lb)	2	100 N (22.5 lb)	2	150 N (33.7 lb)	2	200 N (45.0 lb)	2	250 N (56.2 lb)

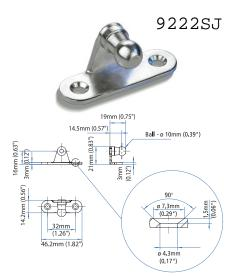
**Selection Guide Notes:** The values indicated are guidelines only. We recommend a functional check in the application itself; to take into consideration factors including exact center of gravity position, system friction, handles, etc. The use of different panel materials or different hinges may yield different results.

The forces given are guideline values and refer to the installation as shown on the front page. The assumed opening angle is approximately 90°. Opening angle variations are achieved by adjusting the rod end mounting position.



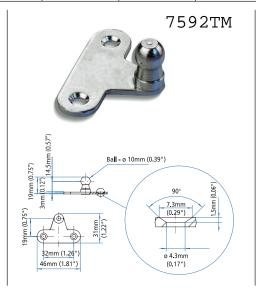
**Gas Springs and End Fittings for Mounting on Cabinet Doors** 

Stroke (A)	Extended Length (B)	Force (F,)		Pack ngs Only	Kit Pack 1 include (2) Bracket (2) Bracket	s (2) Gas Springs, 9222SJ and	Kit Pack 1R include (2) Bracket 7	Kit Pack 1R Pack 1R includes (2) Gas Springs, (2) Bracket 7592TM and (2) Bracket 6284UG.	
			Black	Silver	Black	Silver	Black	Silver	
80mm (3 <sup>5</sup> / <sub>32</sub> ")	235.5mm (9 <sup>1</sup> / <sub>4</sub> ")	100 N (22.5 lb) 150 N (33.7 lb) 200 N (45.0 lb) 250 N (56.2 lb)	8879SS 8055SZ 8881SZ 8882SU	8851SQ 8852SL 8853SG 8854SB	4317UP 4318UK 8029UP 8031UW	4319UF 4321UM 8026UD 8027UZ	9945UG 9944UL 9943UQ 9946UB	8124UG 8125UB 8126UX 8127US	

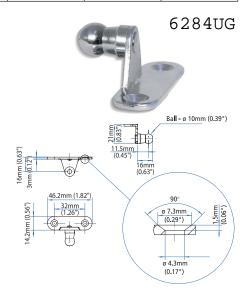


Information subject to change at Stabilus' discretion.

Stabilus Gas Springs Distributed By:



Orr & Orr Inc 7301 So. Meade Ave Bedford Park, IL 60638



www.orrorr.com Phone: 708-496-9800 email: sales@orrorr.com